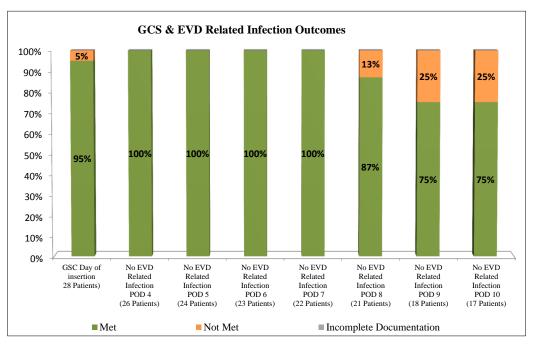
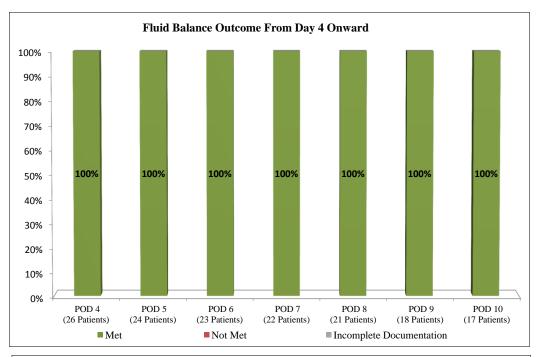


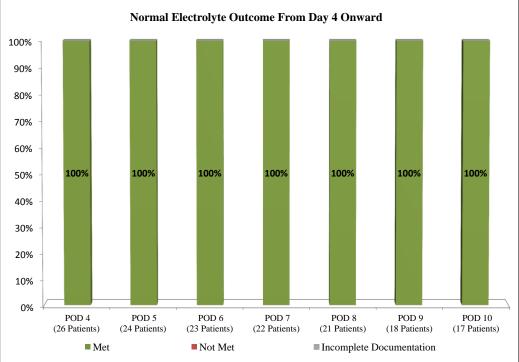
External Ventricular Drain (EVD) Management Post Insertion Clinical Pathway Report

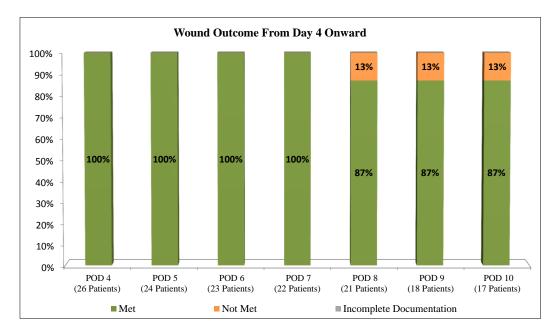
Clinical Pathway 1st Quarter Report 2019 Data Collection Period: 01 January 2019 - 31 March 2019 Units using the clinical pathway: C1, SSCU B, MICU C, PICU & A2 Data Sources: Retrospective review of Clinical Pathways Number of patients who had EVD insertion: 28. Number of patients managed on the Clinical Pathway: **28 (100%).**

| Clinical Pathway Documentation Compliance | | | | |
|---|-----------------------|----------------------|-------------------------------|--------------------------|
| Discipline | No. of Adult Patients | No. of Peds Patients | Complete Documentation | Incomplete Documentation |
| Medical Doctor | 16 | 12 | 80% | 20% |
| C1 Nurse | 11 | 7 | 90% | 10% |
| A2 Nurse | 0 | 4 | 80% | 20% |
| PICU Nurse | 0 | 1 | 90% | 10% |
| SSCUB Nurse | 2 | 0 | 90% | 10% |
| MICU-C Nurse | 3 | 0 | 85% | 15% |

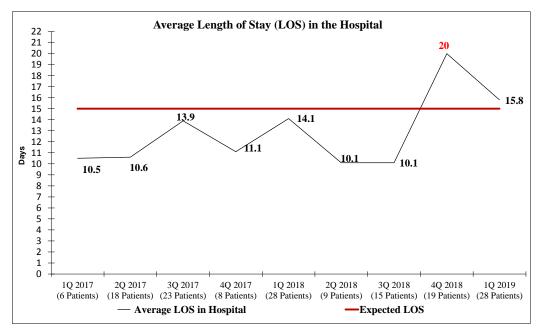


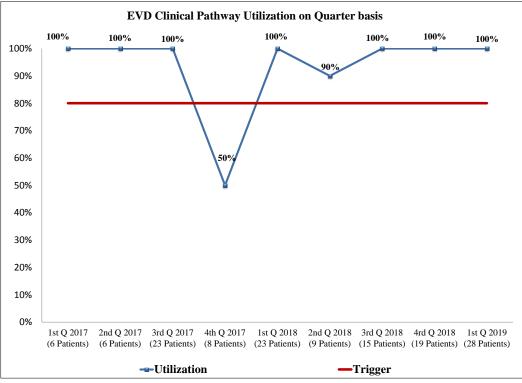


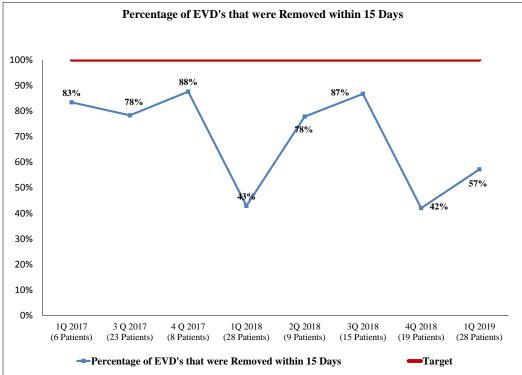




| Status of all the Inserted EVD's who were put on the clinical pathway | | | |
|---|------------------------------|--|--|
| Day 3 | Two (2) EVD were removed | | |
| Day 4 | Two (2) EVD were removed | | |
| Day 5 | One (1) EVD was removed | | |
| Day 6 | One (1) EVD was removed | | |
| Day 7 | One (1) EVD was removed | | |
| Day 9 | Three (3) EVD were removed | | |
| Day 10 | One (1) EVD was removed | | |
| Day 11 | Two (2) EVD were removed | | |
| Day 12 | One (1) EVD was removed | | |
| Day 13 | One (1) EVD was removed | | |
| Day 14 | One (1) EVD was removed | | |
| Day 15 | One (1) EVD was removed | | |
| Day 15+ | Twelve (12) EVD were removed | | |







Measure:

The ultimate outcome of this clinical pathway is removal of all EVDs within 15 days (100 %).

Findings:

1. This quarter 57 % of the EVDs were removed within 15 days (n= 16 out of 28 EVD's)

2. This quarter utilization is **100%**.

Action plan:

1. The report to be shared with the respective Healthcare Provider/ Medical Quality Director / Clinical Pathway Coordinator

2. Encourage the Healthcare Providers to utilize the clinical pathway nurse champion as a resource for any clarifications.

3. The automated clinical pathway went live since 3 December 2017. Few modifications were requested based on end users' feedback.

4. The initiation of EVD clinical pathway will be limited only to Neurosurgery physicians

5. The EVD life span is now exceeding 15 days; A verbal communication with the EVD MD CP Coordinator supported this practice based on newly and current evidence as long as no infection is encountered; this will be reflected in the next due revision of the pathway.

Recommendations:

1. Physician / Nurse champions to emphasize on the importance of EVD removal within **15 days** from insertion, if patient is Neurologically stable.