

### Adult Transphenoidal Resection of Pituitary Tumors Clinical Pathway

Clinical Pathway 1st Quarter Report 2021

Data Collection Period: 01 January 2021 - 31 March 2021.

Units using the clinical pathway: C1 & MSICU-L9

Data Sources: Retrospective review of Clinical Pathway Forms

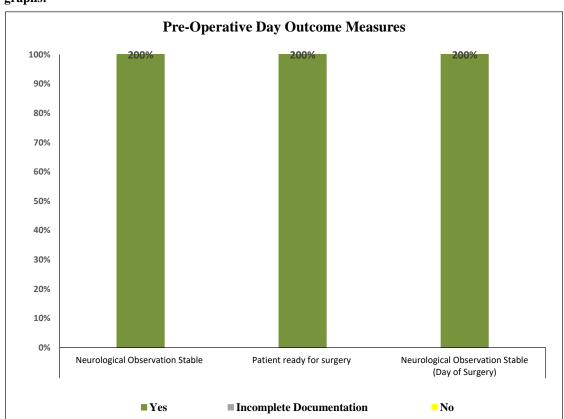
Number of patients who were eligible to be put on the clinical pathway: 14.

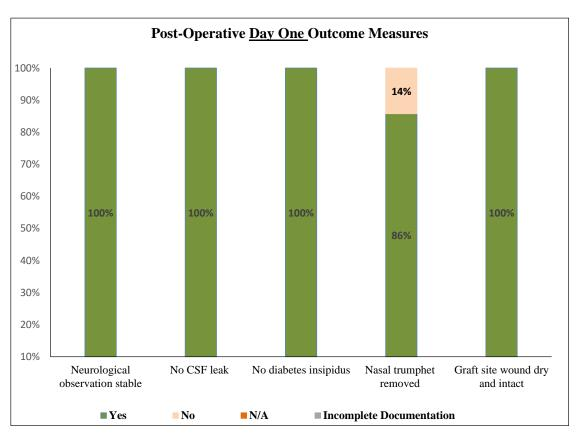
Number of patients managed on the clinical pathway: 14 (100%).

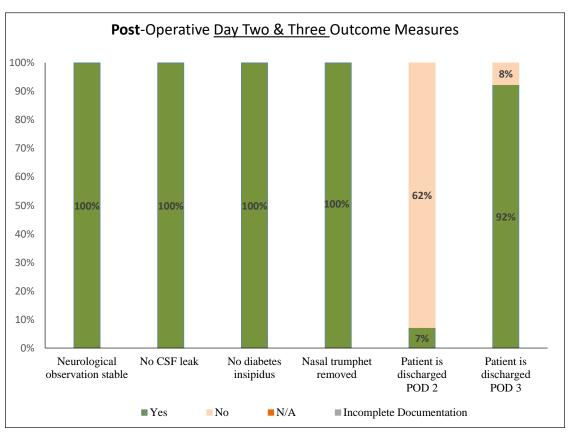
# The documentation compliance on the clinical pathway per discipline in the table below:

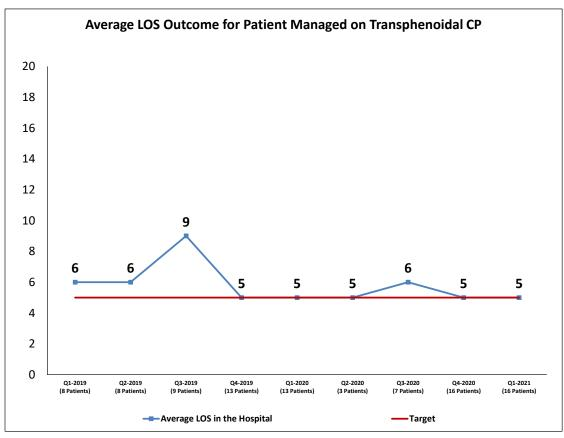
Discipline	Number of Patients	Complete Documentation	Incomplete Documentation
Medical Doctor	14	100%	0%
C1 Nurse	14	100%	0%

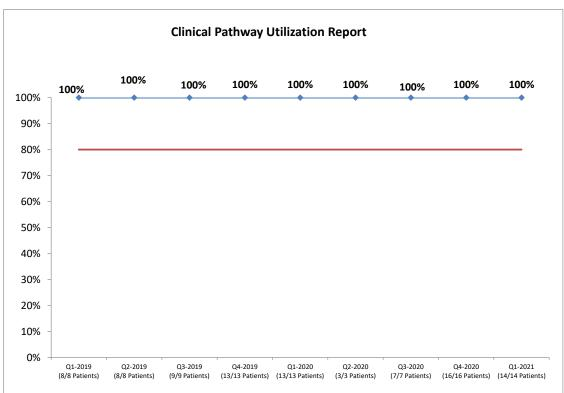
## The clinical pathway outcomes Pre and Post Operative Day (POD) are illustrated in the following graphs:

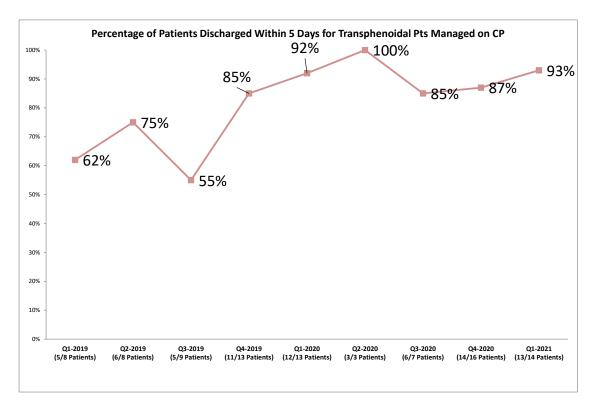












#### Measure:

The ultimate outcome measure for this clinical pathway is to decrease the LOS for all patients to be 5 days perioperatively.

## **Findings:**

- 1. The discharge status of all patients managed on this Clinical Pathway is as follow:
- One patient was discharged <u>POD2</u>.
- Twelve patients were discharged <u>POD3</u>.
- One patient was exceeding 5 days due to other service clearance.
- 2. The average LOS for the (14) patients in the hospital is 5 days.
- 3. The utilization of this clinical pathway is 100%.

#### Follow Up Action plan:

**1.** The report to be shared with the respective Healthcare Provider/ Medical Quality Director / Clinical Pathway Coordinator.